




By Capgemini Digital Transformation Institute



Smart Factories

How can manufacturers realize the potential of digital industrial revolution

Executive Summary

Engineering the smart factory: key findings from our global research

The prize:

- Smart factories could add \$500 billion to \$1.5 trillion in value added^a to the global economy in five years
- Manufacturers predict overall efficiency to grow annually over the next five years at 7 times the rate of growth since 1990
- We estimate that smart factories can nearly double operating profit and margin for an average automotive OEM manufacturer

The challenge:

- 76% of manufacturers either have a smart factory initiative that is ongoing or are working on formulating it. And more than half of manufacturers (56%) have aligned \$100 million or more towards smart factories.
- However, only 14% of companies are satisfied with their level of smart factory success. Only 6% of manufacturers are 'Digital Masters': at an advanced stage in digitizing production processes and with a strong foundation of vision, governance and employee skills.
- Digital Masters outpace all other categories in realizing the benefits of smart factories
- The US Bureau of Economic Analysis defines industry value added as the contribution to the overall GDP of an industry or sector. It is calculated as the difference between an industry's gross output and the cost of its intermediate inputs. U.S. Bureau of Economic Analysis, FAQ: <u>"What is industry value added?</u>", March 2006.

12x The rate of quality improvement since 1990 what manufacturers expect from smart factories

Smart Factories: A Revolution in the Making

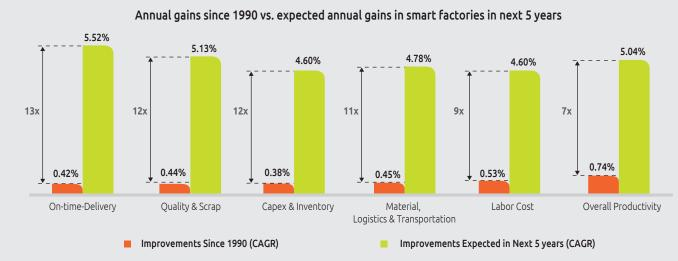
A revolution in manufacturing is firmly underway. Infineon, a German semiconductor manufacturer, is investing \$105 million in the next five years in order to turn its Singapore plant into a smart factory¹. It took robots and 3D Printing to make Adidas bring back manufacturing to Germany². A leading fragrance maker in Switzerland ramped up capacity by a third in the past three years³, all through addition of robots. A Chinese factory added robots to its operations which drove production increases of 250% and defect reductions of 80%⁴.

To assess how manufacturers can drive most value from smart factories, we surveyed 1000 senior executives of large companies across key sectors and countries. We also conducted focus interviews with executives leading smart factory initiatives. Further information on our research methodology is at the end of this paper.

Smart factories turbo-charge manufacturing performance

In the next five years, manufacturers expect smart factories to drive performance improvements that significantly exceed previous efforts:

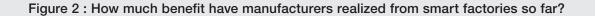
- On-time-Delivery of the finished products is expected to accelerate by 13 times, while quality indicators are expected to improve at more than 12 times the rate of improvement since 1990.
- Important cost items such as Capex & Inventory is predicted to be rationalized at 12 times and material, logistics & transportation cost expected to be rationalized at 11 times the rate of improvement since 1990
- Overall productivity and labor cost improvements are reported to accelerate at 7 times and 9 times the rate of growth since 1990, respectively.

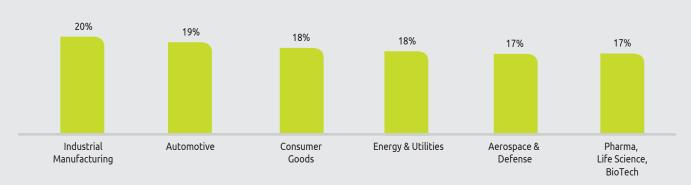


Source: Capgemini Digital Transformation Institute, smart factory survey, February-March 2017

Figure 1: Manufacturers are expecting big gains from smart factories

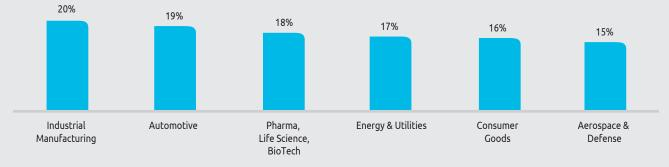
The expectations of manufacturers from smart factories hold strong ground since manufacturers across segments have already started realizing potential of smart factories, with industrial manufacturing⁵ seeing the biggest gains in productivity and quality of output (see Figure 2). GE, in its 'brilliant factory' in Grove City, has been able to reduce unplanned downtime by 10 to 20%, improve cycle time and reduce costs⁶ (GE describes its 'brilliant' concept as a sophisticated factory that combines lean manufacturing, advanced and additive manufacturing with advanced software analytics to enhance productivity). Faurecia, one of the largest international automotive parts manufacturers, plans to save ≤ 10 million on the purchase of plastic material via scrap reduction and production improvements owing to digital manufacturing⁷. Faurecia also expects to save ≤ 30 million on improving its business processes by 2020.





Average realized overall productivity gains from smart factories so far

Average realized quality gain from smart factories so far

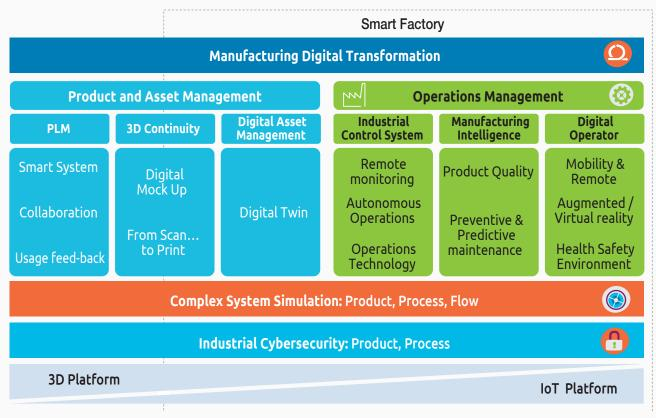


Source: Capgemini Digital Transformation Institute, smart factory survey, February-March 2017

Visualizing the Smart Factory: Capgemini Smart Factory Framework

The smart factory revolution is part of the broader digital transformation of the manufacturing industry (see Figure 3). A smart factory draws on a number of elements from our Digital Manufacturing Framework which is designed to help manufacturers focus on improving the digital maturity of core manufacturing functions across product and asset life cycle management, operations management, system simulation, and industrial cybersecurity. Operations management forms a bulk of smart factory components, in addition, digital asset management and 3D continuity from the product and asset management side are also relevant to smart factories.

Figure 3: Capgemini Smart Factory Framework



Source: Capgemini Digital Transformation Institute Analysis

Manufacturers are modeling smart factories based on what elements align with their strategic objectives:

- GE invested over \$200 million in a flexible "brilliant factory" in Pune, India. For the first time, the company is able to produce diverse products, from jet engine parts to locomotive components, for four different GE businesses all under one roof. This multi-modal capability enhances flexibility. "The plant will allow us to quickly adjust production as demand comes in, using the same people and space," says Banmali Agrawala, president and CEO of GE South Asia^a.
- At its Indiana-based facility, automotive equipment leader Faurecia draws on self-learning autonomous intelligent vehicles (AIVs), collaborative robots, and continuous data collection to support the company's Industry 4.0 agenda. Mike Galarno, plant manager, says: "This facility represents our entry into Industry 4.0, a revolutionary concept incorporating connectivity, automation, data processing and hardware to advance the manufacturing industry. We are proud to be the first plant to incorporate many of these leading technologies under one roof to create efficient systems and an innovative working experience for employees."^b
- a. GE Reports, "GE's Brilliant Advanced Manufacturing Plant In Pune, India", February 2015;
- b. Robotics & Automation News, "Faurecia launches \$64 million smart factory in Columbus, Indiana", October 2016

Early adopters emerging in key geographies and sectors

Nearly half of all the manufacturers we surveyed (43%) have an operational smart factory initiative and another 33% are in the process of formulating an initiative (see Figure 4).

- Key geographies: Our research shows that the US and Western Europe in particular have made an early head start. Nearly half of manufacturers in the US, France, Germany, and UK have an ongoing smart factory initiative. In the Global Manufacturing Competitiveness Ranking released by the US Council on Competitiveness, the US climbed from #3 in 2013 to #2 in 2015 and is expected to displace China as #1 by 2021⁸. In China, a quarter of companies have an ongoing smart factory initiative (25%). While this is low compared to some countries, 53% are formulating a smart factory initiative, meaning that 78% are either in progress or have the intent.
- Key sectors: Industrial manufacturing (67%) and aerospace and defense (62%) lead in terms of launching smart factories. In contrast, only about a third of Life sciences and Pharma companies have an operational smart factory initiative.

43% Percentage of manufacturers that have an operational smart factory initiative

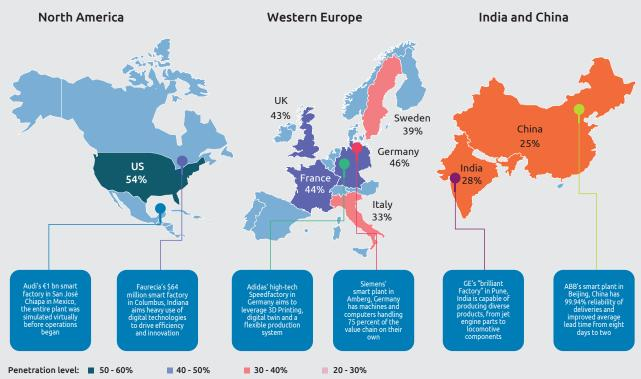
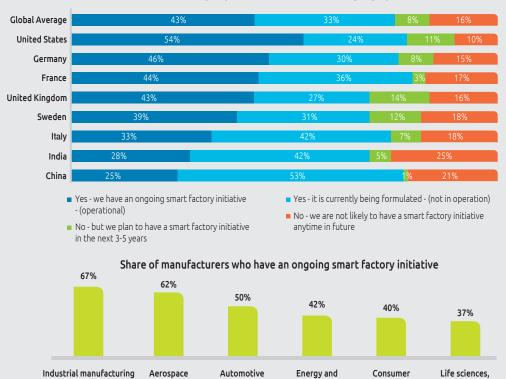


Figure 4: Industries across countries are enthusiastic in embracing smart factories

Percentages indicate the share of companies in the respective country that has a smart factory initiative ongoing



and transportation

Utilities

goods

biotech, pharma

Smart factory implementation status across geographies

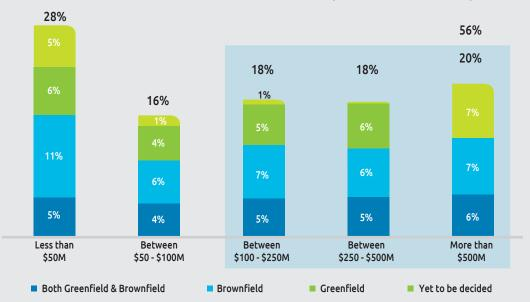
Percentages indicate share of organizations in each industry which reported they have an ongoing smart factory initiative Source: Capgemini Digital Transformation Institute, smart factory survey, February-March 2017

and defense

Over \$100Mn Amount invested by more than half of manufacturers

Firms are making significant investments to drive progress. Over the last five years, more than half of manufacturers (56%) have aligned \$100 million or more towards smart factories (see Figure 5).

Figure 5: More than half of the manufacturers invested over \$100 Mn in smart factories



Distribution of manufacturers based on their smart factory investments in the last five years

Percentages indicate share of organizations in each spend category who said they will launch either of: Greenfield, brownfield, both Greenfield and brownfield smart factories or were undecided. Numbers might not add up to the total because of rounding Source: Capgemini Digital Transformation Institute, smart factory survey, February-March 2017; Capgemini Digital Transformation Institute Analysis

Examples include:

- Audi's €1 billion+ investment in a smart plant in Mexico, which opened in September 2016⁹
- GE's \$200 million+ investment in its "brilliant factory" in Pune, which opened in February 2015¹⁰
- Faurecia's €57 million investment to launch a smart factory in Columbus, Indiana, which opened in October 2016¹¹

These are all examples of Greenfield smart factories, but organizations are also constantly upgrading their existing factories to strive to make them smarter and more digital.

Smart factories on the rise, but manufacturers a long way from digital maturity

The impetus behind smart factories is encouraging. However, manufacturers that want to win in the tomorrow's increasingly connected and disrupted environment will need to move from being organizations with a smart manufacturing capability to become digital enterprises.

To understand how manufacturers were progressing in that aim, we analyzed the digital maturity of manufacturers, using two dimensions:

	Digital Intensity – the "what"	Illustration
1	How far essential processes (production, inventory management, quality, planning and forecasting) have been digitized and how much use is made of digital technologies such as robotics, internet of things, artificial intelligence, big data analytics etc.	Siemens' plant in Amberg, Germany is a highly automated facility, with machines and computers handling 75 percent of the value chain on their own ¹² . The factory manufactures 12 million products of the Siemens' Simatic product line per year at a quality of 99.99885 percent.
	Transformation management intensity – the "how"	Illustration
2	How well the transformation is being managed to drive benefits, including key aspects such as the manufacturer's smart factory vision, governance, and the digital skills of its workforce.	Grégoire Ferré, Chief Digital Officer, Faurecia: "Our digital transformation program runs in parallel across five streams – Operations, R&D, Sales & Programs, HR & Communications and Purchasing. This ensures that key processes supporting smart plants are developing together and benefiting from each other. In the initial phase of our transformation, we identified areas that needed digitization and launched a number of pilots. In the current phase, we are digitizing and industrializing the tools developed earlier. These will become standards that will drive future stages of transformation".

75%

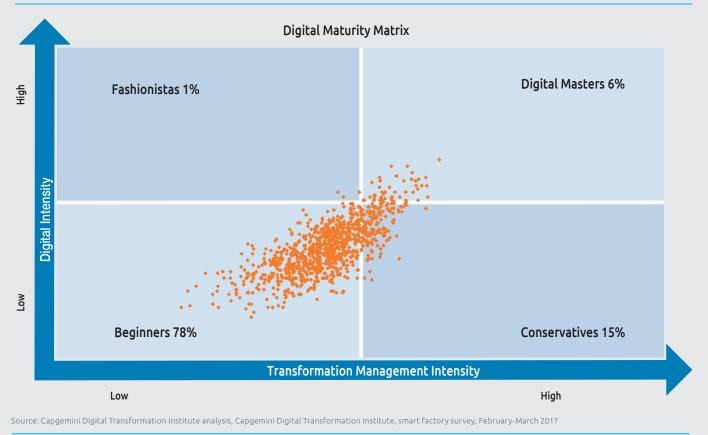
Percentage of the value chain that machines and computers handle on their own at Siemens' plant in Amberg

6% Percentage of manufacturers that are digital masters

For separating the leaders from followers, we filtered out organizations that received a high score on both the dimensions of digital maturity. The analysis reveals four clear categories (see Figure 6):

- Digital Masters: We found that only 6% of firms are what we call Digital Masters, which are those firms that score high on both dimensions of digital and transformation management intensity. They are at an advanced stage in digitizing production processes, and have a strong foundation of vision, governance and employee skills.
- Conservatives score well on the transformation management intensity but fall short on digital intensity. Their low level of process digitization and lower scale of leveraging digital technologies yield sub-optimal benefits.
- Fashionistas score high on digital intensity but fall short on transformation management intensity. This group has progressed the digitization of key manufacturing processes. However, this effort lacks a clear vision, governance and skills to reap the rewards of digitization in a competitive and sustainable manner.
- Beginners score low on both the dimensions, with smart factory implementation and yet to realize compelling benefits.

Figure 6: The majority have a long way to go to digital maturity



By analyzing these two dimensions, we found that organizations that have made advances in both digital intensity and transformation management intensity are better placed to reap the rewards from smart factories. In the following sections, we outline the size of the prize for high performers and the factors that dictate success.

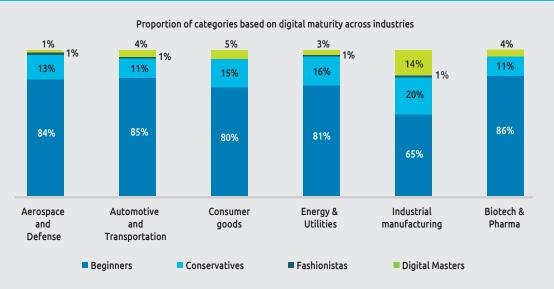


Figure 7: Digital maturity of firms across sectors

Source: Capgemini Digital Transformation Institute, smart factory survey, February-March 2017

\$500Bn What smart factories can add to the economy

The Size of the Smart Factory Prize is Too Large to Ignore

Smart factories have the potential to add \$500 billion to \$1,500 billion annually to the global economy in the next five years

We estimate that, in a conservative scenario, the added output to the economy from smart factories annually would reach a level of \$500 billion in the next five years (see Figure 8). It represents 0.7% of world's annual GDP by 2015 estimates.¹³ In an optimistic scenario where manufacturers accelerate their smart factory efforts and deploy or transform more than 50% of their plant base into smart factories, it would add up to \$1,500 billion in eight surveyed geographies or 2% of world GDP.

Figure 8: Smart factories are expected to boost the global economy by adding \$500 billion to \$1,500 billion annually to the global economy in next 5 years

Total value added (total sales less interim costs) by manufacturing in the eight surveyed geographies = USD 8.83 trillion

	Factors	Conservative Estimate	Optimistic Estimate
Α.	Average expected overall productivity growth in smart factories	27%ª	28% ^b
В.	Smart factories as a share of all manufacturing plants	21%	60%
C.	Added productivity by manufacturing organizations owing to smart factories (A*B)	5.7%	16.8%
D.	Incremental value added to the global economy, assuming enhanced productivity fully translates into added value (C*\$8.83 trillion)	\$500 billion	\$1483 billion

Smart factories can nearly double operating profit and margin, propelling an average automaker to top of the league

The financial impact of smart factories becomes much more compelling when we consider their implications on cost as well. Cumulatively, smart factories will drive higher productivity at a lower cost base, strengthening manufacturing P&L in the short term and improving firms' competitiveness in the long run. To estimate the cumulative impact of smart factory initiatives on the financials of manufacturers, we conducted a business case analysis on a hypothetical car & truck manufacturer in the US with revenues of \$1 billion and a 5% operating margin. This is approximately the industry average for the auto industry¹⁴.

Our analysis shows that in the optimistic scenario, the productivity and efficiency benefits of smart factories could improve the company's operating margin to 10.4% over a period of five years (see Figure 9). This represents one of the best operating margins in the auto industry, catapulting the average player into the league of leading automakers.

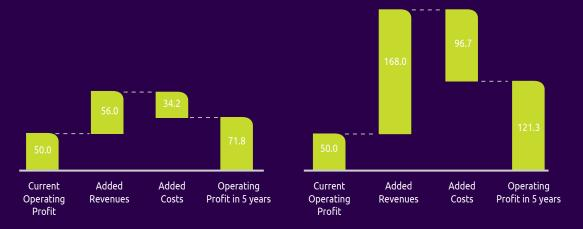
Secondary research and interviews with industry executives helped us estimate key costs in a smart factory against a traditional factory. For instance, a senior executive at a large European vehicle manufacturer told us that they expect to bring down the amount of manual labor in vehicle assembly by about 20%. Another manufacturer is using a mix of technologies – advanced track and trace, paperless shop floors, autonomous material movers – to reduce the cost of logistics and administration by up to 50%. These ballpark estimates, coupled with data from the industry participants who took part in our survey and our experience with clients, helped us arrive at estimates of improved costs for an average manufacturer.

Figure 9: Smart factories can double the operating profit and margin of auto manufacturers in five years

	Factors	Conservative Estimate	Optimistic Estimate
А.	Average expected overall productivity growth in smart factories in automobile industry (in the next five years)	28%	28%
В.	Average number of factories becoming smart in the automotive industry (in next five years)	20%	60%
C.	Revenue growth attributable to smart factoring assuming enhanced productivity translates into extra revenue (A*B)	5.6%	16.8%
D.	Reduced manufacturing costs owing to reduction in logistics, administration, direct labor and material costs	Between 0.4% and 5.2%	Between 1.2% and 15.6%
E.	Operating profit (in USD) compared to current level of \$50mn	\$71.8mn	\$121.3mn
F.	Gain in operating profit (Increased revenue less reduced cost base)	1.44x	2.43x
G.	Operating margin compared to the current level of 5%	6.8%	10.4%
Н.	Gain in operating margin (over the current value of 5%)	1.36x	2.08x

Conservative estimates of financial gains (in million US\$)





How will smart factories impact the skill demand globally?

Participants expect accelerations in gains primarily in areas of processes and material with On-time-Delivery (13 times), Quality & Scrap (12 times), Capex & Inventory (12 times), and Material Cost (11 times). Although these are the major areas where organizations expect biggest gains, the realization of these benefits will depend on how effectively manufacturers fulfill the demand for digital skills. The shift to smart factories will hence transform the global labor market, and while previous waves of automation have reduced low-skill jobs, organizations have recognized the skills imperative and are now acting on it:

- 54% of respondents are providing digital skills training to their employees
- 24% are spending a significant amount of their training budget to train employees in digital skills. Some countries such as India and China seem to have grasped this imperative better than others. 72% and 65% of executives surveyed in these countries respectively are investing a significant amount of their training budget to build digital skills.
- 44% are investing in digital talent acquisition to bridge the skill gap.

Senior executives also see automation as a means to remove inefficiencies and overheads rather than jobs:

In the assembly line, the automation level is still not very high because there are things that a man can do better than a machine. Nevertheless, you can help people with a robot if it's a repetitive task such as adding a drop of oil every second" – Former Senior VP at one of the largest European auto manufacturers

"

One of the big reasons for automation has definitely been to make the jobs easier for the workforce on a daily basis by sharing all their manual workload. I think most people can see that they can benefit from this"– Ejvind Skodt, Site Director – Production, Arla Foods

39%

Percentage of manufacturers that struggle with their smart factory initiatives

How Can Organizations Make **Smart Factory Initiatives Successful?**

Smart factory success proves elusive to most

Lack of ownership

Lack of a vision

Only 14% of companies are satisfied with their level of smart factory success and 39% said they were not satisfied and give themselves a low rating in terms of success levels (see Figure 10). This 39% may feel they are struggling because they are not meeting their targets. For instance, 297 out of 580 organizations have yet to achieve their productivity improvement targets. A closer look at the challenges faced by organizations reveals that nearly a third are struggling with two key challenges: lack of coordination among different units and lack of investment.





Percentages indicate share of organizations that selected the particular option as a challenge area out of 8 challenges areas in strategy formulation and 12 areas in implementation; percentages do not total to 100 as multiple options could be selected Source: Capgemini Digital Transformation Institute, smart factory survey, February-March 2017

prioritization of opportunities

Lack of a roadmap

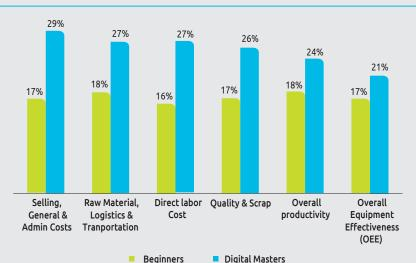
23%

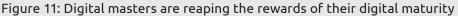
21%

21%

20%

To understand how organizations can overcome these challenges and deliver value, we took the digital maturity framework outlined earlier and analyzed it in the context of benefits realized. Our analysis confirms that digital masters outpace all other categories in terms of benefits realized (see Figure 11). In productivity benefits alone, digital masters have realized an average 24% of productivity improvement, outperforming the other three categories.





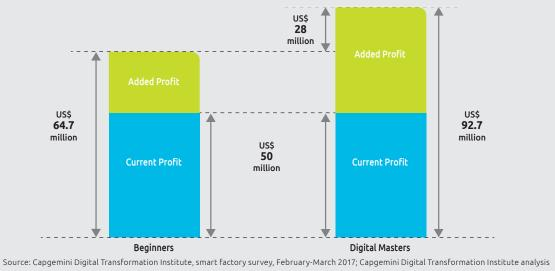
Percentages indicate average benefit realized by the organizations on the KPI in their respective smart factory initiatives so far Source: Capgemini Digital Transformation Institute, smart factory survey, February-March 2017; Capgemini Digital Transformation Institute Analysis

When we quantify the cumulative impact of these gains on the P&L of manufacturers, the advantage enjoyed by digital masters becomes much more apparent. If we take two average auto manufacturers with \$1 billion in revenue and a 5% operating margin, the one in the digital master category would be able to derive – from smart factories – an extra \$28m in profits and a lead of 2.3pp in operating margin over the other firm (see Figure 12).

Figure 12: Smart factories would yield an extra \$28mn for a digital master over a beginner automaker

	Factors	An average automaker in beginner category	An average automaker in digital master category
А.	Average expected revenue growth in smart factories (in the next five years)	3.6%	8.6%
в.	Reduced manufacturing costs owing to reduction in logistics, administration, direct labor and material costs	Between 0.4% and 3.6%	Between 0.7% and 10.4%
C.	Estimated operating profit (increased revenue less reduced cost base)	US\$65mn	US\$93mn
D.	Operating margin	6.2%	8.5%

Operating profit projection in 5 years: Beginners vs. Digital Masters



Digital Masters have leapt ahead of beginners on key digital and transformation parameters

To understand what differentiates digital masters and beginners, we analyzed the parameters of our two dimensions: digital and transformation management intensity.

Digital Intensity

For digital intensity, digitizing processes and leveraging advanced digital technologies were two key differentiators (see Figure 13). We see that a significant majority of digital masters (approximately 80%) said that more than 50% of their processes in all the key areas have been digitized, while less than a third of beginners responded in the same way. Similarly, only a fifth of all beginners are leveraging key technologies such as big data or advanced robotics, whereas a significant majority of digital masters leverage these technologies.

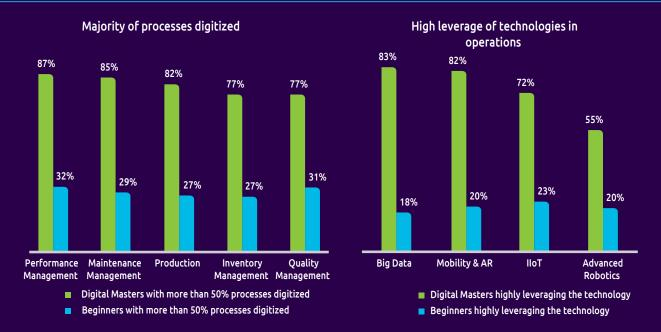


Figure 13: Digital Masters' lead over beginners on digital intensity parameters

Transformation Management Intensity:

Digital skills and governance are the two biggest differentiators in the transformation management intensity (see Figure 14). We found that very few beginners are satisfied with their skill levels in key areas such as data analytics, automation and cyber security; whereas most masters felt they have the skills required. In the governance area, a majority of the beginners are not following the basics of transformation governance, such as appointing a leader and establishing a roadmap.

Figure 14: Digital Masters' lead over Beginners on transformation management intensity parameters



Appropriate governance for transformation



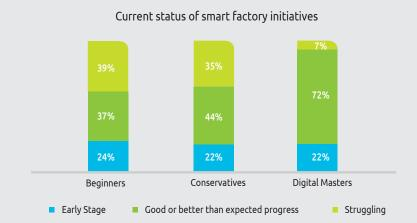
The common characteristics of digital masters

Our analysis points to the key characteristics of digital masters.

• Digital masters are making better progress on smart factories compared to their peers. 72% of digital masters have made good or better than expected progress on their smart factory

initiatives, compared to only of 37% of beginners (see Figure 15). Worryingly, for beginners, 39% of them say that they are struggling with their smart factory initiatives.

Figure 15: Majority of digital masters are making good progress or better than expected progress on their smart factory initiatives



• Digital masters are making aggressive investments, including training. 45% of digital masters have invested more than 10% of their annual revenues over the last five years in smart factory initiatives, compared to 17% of beginners (see Figure 16). And 73% of masters have spent a significant share of their training budget to build digital skills, compared to 17% of beginners.

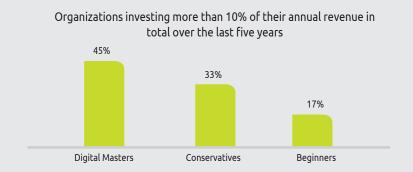


Figure 16: Digital masters are making aggressive investments

Percentages indicate share of organizations in each category

Source: Capgemini Digital Transformation Institute, smart factory survey, February-March 2017; Capgemini Digital Transformation Institute analysis

• Digital masters have more aggressive targets. 58% of digital masters are aiming to achieve break even on smart factory initiatives within 5 years, compared to 18% of beginners (see Figure 17). Masters also have more ambitious operational KPI targets. For example, 40% have a quality target, compared to 26% of beginners. Key operational KPI targets for beginners also fall considerably short of the targets set by the digital masters.

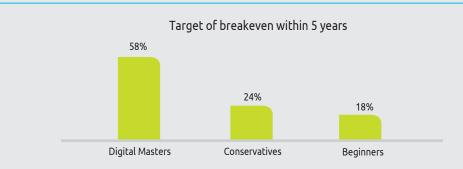


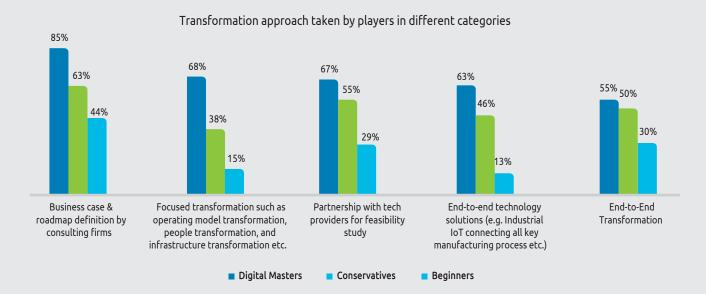
Figure 17: Digital masters have more aggressive targets

Percentages indicate share of organizations in each category

How can Manufacturers Realize their Smart Factory Vision?

Our survey shows that digital masters take a holistic view of their transformation to smart factories (see Figure 18). Moreover, ninety-eight percent of digital masters have established a roadmap for their smart factory initiatives, compared to 41% of beginners. We have seen that digital masters are reaping the rewards of this structured approach.





Percentages indicate the share of players in each category that take the said approach Source: Capgemini Digital Transformation Institute, smart factory survey, February-March 2017; Capgemini Digital Transformation Institute analysis

> However, a large majority of organizations are still journeying to attain the maturity level of digital masters. This means that there are different strategic imperatives for manufacturers depending on their digital maturity (see Figure 19).

Figure 19. Transformation imperatives depending on organization's digital maturity



Here's how organizations can put these imperatives into action.

Beginners

Craft a smart factory vision focusing on the financial impact of an end-to-end manufacturing transformation rather than technological improvements

Our experience with clients, and the survey results, point to the fact that digital masters have a holistic view of their transformation. In our research, 55% of digital masters said they are working with their suppliers on an end-to-end transformation, compared to 30% of beginners. Digital masters understand that the true advantage of digital manufacturing in smart factories will be harnessed at an industrial scale and have aligned their vision accordingly:

- 48% of digital masters expect that more than 40% of their products will be produced by smart factories in five years' time, compared to 11% of beginners
- In the next two years, 27% of digital masters aim to have a network of smart factories multiple facilities that coordinate with each other to optimize operations. But only 5% of beginners have the same target.

Establish leadership and governance to oversee smart factory strategy

Leadership and governance play a critical role in the success of smart factory initiatives. 88% of digital masters have appointed a leader for their smart factory initiative, whereas only around a third of beginners have done so (34%).

The importance of this appointment was reinforced by conversations we had with senior executives, with a former Senior VP at a large European automobile manufacturer telling us: "You have to nominate one person to take the responsibility of driving this transformation. He or she then has to establish a team of

executives who must meet regularly to discuss progress, potential issues and next steps. Every function that is touched by smart factories must have a representative in this core team."

Launch Proofs-of-Concept and demonstrate early wins

One of Capgemini's clients, a large manufacturer with a global presence, was struggling to cope with rising competition and increasing product complexity. It was felt that the organization lacked agility and innovation in manufacturing operations. To jumpstart the digitization of its factories, the company identified 200 digital use cases, launched 40 proofs-of-concept in just a few weeks, and identified nine digital solutions that are being industrialized and replicated across a network of over 200 plants globally. The demonstration of early wins from proofs-of-concept helps leaders to build a stronger case and rally support for the next leg of transformation.

Conservatives

Ensure agility in your leadership and governance

Conservatives need to be cautious that their process-driven and structured approach does not hinder experimentation that is vital for advancing digital intensity. More agile leadership is also critical, as a Vice President of Innovation at a leading French manufacturer outlines: "A very senior executive is at the helm of our organization's Industry 4.0 initiative. The leader has formed a steering committee with key leaders from supply chain, manufacturing and technology. The steering committee has to meet several times a month to evaluate the program and ensure that it is moving forward at the right pace." Our survey found that for 70% of digital masters, the leader of smart factory initiatives reports directly to the head of manufacturing, while only a third (34%) of beginners have this level of reporting.

Prioritize initiatives, execute on them and scale to the organizational level

Industry executives pointed to two key challenges in smart factory implementation: organizational inertia and identifying & prioritizing opportunities. Leading organizations focus on a set of key initiatives and scale them up to the organizational level once proven, as Brian Tessier, Vice President, Global Supply Chain Innovation at Schneider Electric, outlines. "Our smart factory industrialization program has identified a set of 10 plants globally which we're developing as our showcase Industry 4.0 plants," he explains. "We conducted a maturity modeling of these plants to determine their level of digitization on technology and process to move them along the maturity curve. Once these plants reach a desired level of maturity, we will standardize the tools and processes to our entire network of over 200 plants in 44 countries."

Fashionistas

Establish a roadmap and rally support of key leaders

Fashionistas have an uphill task ahead of them in the form of bringing a structure to their largely uncoordinated digital initiatives. They can start by laying down a foundation of governance that involves:

- Having leadership or governing committees with defined decision-making processes
- An established roadmap to monitor the progress of smart factory initiatives
- Defining and measuring progress on a standard set of key performance indicators
- Tracking benefits at regular intervals to fine tune approach

General Manager, Site Operations of an American pharmaceutical and medical equipment manufacturer told us about involving key leaders in governance, "We have ensured the support and involvement of key leaders in governing our smart factory initiatives. This enables our end-to-end transformation. Our governing council includes leaders from supply chain, IT and business that oversee local steering bodies. These local teams are tasked with the implementation and rollout."

Measure and monitor business value delivered by digital initiatives

Due to the wide-ranging impact of smart factories, devising and following through on a business case is key. Our current research reveals that near all digital masters are tracking the business case and making use of a standard set of KPIs for monitoring progress whereas only 41% of beginners are doing so.

Be prepared to bridge the digital talent gap

Although Fashionistas launch a number of digital initiatives, they usually do so without a long-term view of maturing these initiatives as technology and consumer expectations evolve. Building and retaining a digital talent pool is a crucial part of this. In our survey, 54% of organizations that have invested heavily in building digital skills have made better than expected progress with their smart factory initiatives. Digital skills, such as big data analytics, automation and mechatronics, are undoubtedly crucial. Fashionistas can look up to strategies adopted by digital masters for bridging the skill gap:

- Up-skilling employees (82% of digital masters do this)
- Forming strategic partnerships with technology providers (75%)
- Nurturing (57%) and acquiring startups (47%)

Digital Masters

Strive for a digital culture and mindset as you advance your initiatives

Building digital skills is important however industry leaders are going a step further and focusing on changing culture by cultivating a digital mindset. Our previous research with MIT has established that a digital-first mindset is a distinguishing feature of a digital organization,¹⁵ where the default position is to employ a digital solution first.

Swapnil Choudhari, Director Global R&D – Professional Laundry Systems and Dishwashers, Electrolux, underlines the significance of mindset. "Skills are necessary, but the importance of the right mindset can't be overstated. When you transform from a traditional way to a new way, mindset makes it easier and more effective to develop new skills, build new relationships and harness new opportunities." Grégoire Ferré, Chief Digital Officer, Faurecia believes mindset plays a crucial role as firms advance their smart factory initiatives. "The key part of the transformation is the change of mindset," he explains. "At some point during your transformation, you have to shift from an 'innovation mindset' to a 'deployment mindset', establish standards, set up structures, and so on."

Sustain momentum by ensuring your people are part of the journey to foster collaboration, manage concerns and deliver change

Like any large transformation initiative, the success of smart factories also hinges on how effectively the workforce is involved in the program. A number of the executives we spoke with emphasized on the importance of ensuring people are part of the journey right from the start. Marc Fevrat, Director of Manufacturing Engineering at one of the largest heavy vehicle manufacturers told us, "In a program such as smart factory, where people have to adjust to new processes and ways of working, it is crucial to have ambassadors to get people adjusted to change. People are much more open to change when a colleague tells them how new technology may help them or ease their burden."

Use of robots introduces uncertainty among workers. A majority (57%) of organizations in our research said that they are looking to use advanced robotics & smart automation to augment the work of existing operators. The role of management communication becomes crucial therefore, as operators become concerned about their jobs. Organizations can manage these concerns by communicating the advantages that technology offers, such as taking on repetitive tasks and allowing workers to focus on higher-skilled tasks. In fact, our research has found that up-skilling the existing workforce is the most popular approach

taken by manufacturers to bridge the digital skills gap. The head of manufacturing operations at a large Asian electric vehicle manufacturer whom we spoke to for this research, believes effective communication is critical to managing any potential resistance. "Employee resistance can stall the progress of your smart factory," he says. "A big role has to be played by the management by talking to employees, convincing them and making them comfortable with the objectives and benefits of automation."

CONCLUSION

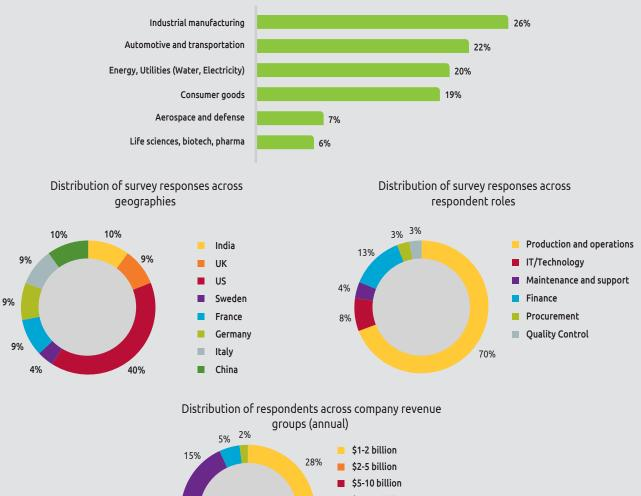
We are firmly in the age of the smart factory. How things are made – from cars to pharmaceuticals – is being transformed. Manufacturers are achieving new levels of efficiency and productivity, costs are falling, and new revenue opportunities are being revealed. But as machines talk to each other and robots take on more tasks, the digital maturity of the organization becomes increasingly critical. Manufacturers need to be digitizing processes – from forecasting and planning to production – and making use of key technologies, from industrial internet of things, artificial intelligence to big data analytics. At the same time, they also need to be driving a coherent transformation, focusing on the vision, governance, and skills needed in a new future. Manufacturers that excel in these areas are delivering better results from smart factories, and will be much better placed to tackle the key challenges of smart factories, such as the threat of a backlash or resistance from existing workers.

Our research found that there is already a leading cohort of manufacturers who are excelling in those areas, and the gap between the leaders and followers will only get bigger as technologies accelerate. Up-skilling the workforce with digital skills will be necessary. However, it needs to be supplemented by making people a part of the journey and striving for a digital culture. It's time to catch up now, or this latest revolution in industry might leave you behind.

Research Methodology

Industry Survey - We surveyed more than 1000 executives at director or more senior role in manufacturers with reported revenue of more than \$1 billion for FY 2015. The survey took place from February to March, 2017 in six manufacturing subsectors – Industrial Manufacturing, Automotive & Transportation, Energy & Utilities, Aerospace & Defense, Life Sciences & Pharmaceuticals, and Consumer Goods. Geographically, the survey covered eight countries – United States, United Kingdom, France, Germany, Italy, Sweden, China & India.

Distribution of survey responses across industries



\$5-10 billion
\$10-20 billion
\$20-\$50 billion
\$20-\$50 billion
More than \$50 billion

Focus Interviews – We conducted discussions with 18 executives who were directly involved with their organization's smart factory initiatives, and held director or more senior roles in companies with revenues of more than \$1 billion each. In the discussions, we explored the vision, approach, measurement of success, and challenges of smart factory initiatives.

Web-based Research – In addition to industry survey and focus interviews, we have also conducted a web-based research to collect key data points to quantify the financial benefits of smart factory.

References

- 1. The Straits Times, "Infineon's \$105m 'smart factory' push", March 2017
- 2. The Economist, "Adidas's high-tech factory brings production back to Germany", January 2017
- 3. Bloomberg, "Robots Rule at Swiss Factories as Strong Franc and Wages Bite", February 2017
- 4. Futurism, "Production Soared After This Factory Replaced 90% of Its Employees With Robots", February 2017
- 5. Industrial manufacturing includes electronic & electrical equipments, diversified industrials, industrial engineering, chemical, oil & gas refining, and PLC & hi-tech manufacturing
- 6. GE, "Reducing Unplanned Downtime at Grove City", June 2016; GE Brilliant Factory webpage
- 7. Les Echos, "Faurecia est entré dans l'ère de l'usine numérique", February 2017
- 8. Compete US Council on Competitiveness, "2016 Global Manufacturing Competitiveness Index", January 2016
- 9. Audi USA, "Press Release: Audi AG opens automobile plant in Mexico", September 2016
- 10. GE Reports. "GE's Brilliant Advanced Manufacturing Plant In Pune, India", February 2015
- 11. Faurecia, "Faurecia inaugurates new digital factory for emissions control technologies in South Columbus, Indiana", October 2016
- 12. Siemens, "Digital Factory Defects: A Vanishing Species", October 2014
- 13. Source: United Nations National Accounts Main Aggregates Database, accessed April 2017
- 14. NYU Stern School of Business, "Aswath Damodaran: Margins by sector (US)", January 2017
- MIT Center for Digital Business and Capgemini Consulting, "Organizing for Digital: Why Digital Dexterity Matters", December 2015

Discover more about our recent research on digital transformation



Industry 4.0: Sharpening the Picture beyond the Hype




<u>Going Big: Why Companies</u> <u>Need to Focus on Operational</u> Analytics

📥 Capgemini Consulting
DIGITAL LEADERSHIP
An interview with Beth Comstock Viso Chair of GE
GE: How an Industrial Leviathan became a Digital Giant

<u>An interview with Beth</u> <u>Comstock, Vice Chair of GE</u>



An interview with Jim Lawton, Chief Product and Marketing Officer, Rethink Robotics



The Internet of Things: Are Organizations Ready for A Multi-Trillion Dollar Prize?



Securing the Internet of Things Opportunity: Putting Cybersecurity at the Heart of the IoT



Big Data Blackout: Are Utilities Powering Up Their Data Analytics?



Going Digital: General Electric and its Digital Transformation



<u>Operational Excellence</u> <u>through Digital in</u> <u>Manufacturing Industries</u>



Digital Transformation Review 5: Gearing Up for Digital Operations



An interview with Andy Palmer, Chief Planning Officer and Member of the Executive Committee of Nissan Motor Co., Ltd.



Tesla Motors: A Silicon Valley Version of the Automotive Business Model -

About the Authors



Dr. Markus Rossmann

Principal, Digital Manufacturing

markus.rossmann@capgemini.com

Markus is global head of Portfolio Management for Capgemini's Digital Manufacturing Services. He is responsible to drive digital initiatives in product and asset management, and operations management across all Capgemini business units and industrial sectors.



Amol Khadikar

Senior Consultant, Capgemini Digital Transformation Institute amol.khadikar@capgemini.com

Amol is a senior consultant at the Digital Transformation Institute. He keenly follows the role played by mobile, software and data science in digitally transforming organizations.



Patrice Le Franc

Global Head of Manufacturing Operation Management, Digital Manufacturing patrice.le-franc@capgemini.com

Patrice is global head of Manufacturing Operations Management for Capgemini's Digital Manufacturing Services. He works closely with industry leaders to help organizations understand the nature and impact of digital disruptions with a particular focus on Manufacturing Operations processes and Industrial Control Systems.



Laurent Perea

Vice President, Capgemini Consulting

laurent.perea@capgemini.com

Laurent Perea is Vice President at Capgemini Consulting. He advises clients on improving their operational performance by leveraging supply chain management, logistics, transportation and lean management capabilities.



Ralph Schneider-Maul

Vice President - Head of Supply Chain Management

ralph.schneider-maul@capgemini.com

With more than 20 years of consulting experience in all areas of supply chain management, Ralph has been dedicated to digitization in supply chain management and the performance enhancement of corporate logistics for years.



Jerome Buvat

Global Head of Research and Head, Capgemini Digital Transformation Institute jerome.buvat@capgemini.com

Jerome is head of Capgemini's Digital Transformation Institute. He works closely with industry leaders and academics to help organizations understand the nature and impact of digital disruptions.



Aritra Ghosh

Senior Consultant, Capgemini Digital Transformation Institute aritra.ghosh@capgemini.com

Aritra is a senior consultant at Capgemini's Digital Transformation Institute. He likes to follow how emerging digital technologies are commercialized and what disruptions across industries they bring in.



Digital Transformation Institute

dti.in@capgemini.com

The Digital Transformation Institute is Capgemini's in-house think-tank on all things digital. The Institute publishes research on the impact of digital technologies on large traditional businesses. The team draws on the worldwide network of Capgemini experts and works closely with academic and technology partners. The Institute has dedicated research centers in the United Kingdom and India.

The authors would like to especially thank Subrahmanyam KVJ and Yashwardhan Khemka from Capgemini Digital Transformation Institute for their contribution to this report.

The authors would also like to thank Gunnar Ebner, Eric Grumblatt, Reinhard Winkler, Arnaud Demit, Daniel Granlycke, Alexis Le Gall, Fred Norraeus, Mathieu Colas, Marcel Piper, Dustin Hamerla, and Inès Yun YE from Capgemini Consulting; Jean Pierre Petit, Jacques Bacry, Philippe Ravix, and Patty Britton from Capgemini Digital Manufacturing; Jan Willem Lichtenberg and Arne Eindhoven from Capgemini Netherlands; and Shalabh Dhankar and Arthi Dattani from Capgemini Group Marketing.

Eric Grumblatt

For more information, please contact:

Gunnar Ebner gunnar.ebner@capgemini.com

France

Jacques Bacry jacques.bacry@capgemini.com Eric Grumblatt

eric.grumblatt@capgemini.com **Patrice Le Franc** patrice.le-franc@capgemini.com

Laurent Perea laurent.perea@capgemini.com Philippe Ravix

philippe.ravix@capgemini.com

Sweden/Finland

Michael Eriksson michael.eriksson@capgemini.com Daniel Granlycke

daniel.granlycke@capgemini.com

India

Sanjeev Gupta sanjeev.a.gupta@capgemini.com Dattatraya Kulkarni dattatraya.kulkarni@capgemini.com Kiran N kiran.a.n@capgemini.com

Germany

Jochen Bechtold jochen.bechtold@capgemini.com Lukas Birn lukas.birn@capgemini.com Andreas Hein andreas.hein@capgemini.com Markus Rossmann markus.rossmann@capgemini.com **Ralph Schneider-Maul** ralph.schneider-mail@capgemini. com **Reinhard Winkler** reinhard.winkler@capgemini.com **Netherlands** Femke De Jager femke.de.jager@capgemini.com **Eric Kruidhof** eric.kruidhof@capgemini.com Norway

eric.grumblatt@capgemini.com

Gunnar Deinboll gunnar.deinboll@capgemini.com

North America

Philippe D'Amato philippe.d-amato@capgemini.com Debbie Krupitzer debbie.krupitzer@capgemini.com Jerry Lacasia jerry.lacasia@capgemini.com Mark Landry mark.landry@capgemini.com Darshan Naik darshan.naik@capgemini.com Adrian Penka adrian.penka@capgemini.com

John Lewins john.lewins@capgemini.com Mumtaz Salam mumtaz.salam@capgemini.com



About Capgemini

A global leader in consulting, technology services and digital transformation, Capgemini is at the forefront of innovation to address the entire breadth of clients' opportunities in the evolving world of cloud, digital and platforms. Building on its strong 50-year heritage and deep industry-specific expertise, Capgemini enables organizations to realize their business ambitions through an array of services from strategy to operations. Capgemini is driven by the conviction that the business value of technology comes from and through people. It is a multicultural company of 200,000 team members in over 40 countries. The Group reported 2017 global revenues of EUR 12.8 billion (about \$14.4 billion USD at 2017 average rate).

Learn more about us at

www.capgemini.com

People matter, results count.

The information contained in this document is proprietary. ©2018 Capgemini. All rights reserved.